



INSULATED SECTIONAL GARAGE DOORS



wedesign wemanufacture weinstall

NATIONWIDE SALES & INSTALLATIONS 0800 118 5678



Do you have the perfect door design in mind, but can't put your ideas on paper, or seem to find it anywhere?

Then why not create your very own bespoke doors using our **totally free** and easy to use **ONLINE**DESIGNER, it's so simple and easy to use, it's child's play...

After clicking the link on our site, use the simplified navigation to design your very own doors, and even see what they'll look like on your own property, without costing you a penny!

Once finished, you will have a no-obligation price that includes fitting by our professional installation teams.

CREATE YOUR DREAM DOORS

IN 4 EASY STEPS...



Simply visit **birkdale**.co.uk and click the link and follow the instructions to design and visualise your dream doors

Pick from sectional, roller, industrial or security...



Decide which property you want to view your doors on, or upload an image of your own property

Use the menu to input the size, type and colour...



it's your choices that matter not wishes, not words, not promises...







1000's OF COLOURS



GLAZING OPTIONS



AUTO CHOICES



GUARANTER

Does the price final price include fitting?

Yes (if you want) fully fitted including all fixtures, fittings, sealants and trims

Does the price include taking away the old door(s)?

Yes the price includes the removal of existing door(s) and responsible disposal

How do I place an order?

Order directly on our website or just pick up the phone...

Can I change my order after it's placed?

Yes, but please contact us as soon as possible

What sizes of garage door do you make?

Any size you'd like, all our sectional garage doors are custom made to your exact requirements, both the width and height

Are sectional garage doors safe?

Definitely, all our sectional doors come with finger safe joints and comply with the very latest health & safety legislation

How secure is a garage door?

Our sectional doors are probably one of the most secure garage doors you can buy and you can even opt for the upgraded security feature that alarms your door and notifies you if it is opened

still have any questions? just pick up the phone...

We understand that not everyone may want to use a computer or tablet to order their dream doors, at the end of the day, we are still human, and here for you.

So, if you'd prefer to talk to someone, or have one of our experienced professional advisors guide you though your options, and bring your ideas to life, just pick up the phone and give us a call, even the call is free, so it'll cost you absolutely nothing, zilch, zero...



We already include a comprehensive range of extras as standard, including remotes, wall mounted control boxes, 15 year warranty against fading and a 7 year motor guarantee

You can also pick additional features or integrate with our **SMART**HOME system



You have the option for a supply only price or one of our expert installation teams to professionally complete your fitting

Whilst we recommend having the installation completed by us, the choice is totally yours...





why choose a sectional door?

Here at Birkdale our core values to all our doors we manufacture is to design, produce and deliver to completion our industry leading doors.

All Birkdale doors emphasise **safety, reliability and durability** and are backed by clear and confident warranties.

Our automation systems are fully tested and backed by **TUV certification** as a minimum.

Functionality, **high grade materials** and latest design and production technologies ensures a Birkdale door will give the finish and longevity expected of our **UK manufactured** composite sectional doors.









NO SPACENO PROBLEM

Whenever we can't fit behind the reveals we will use a **substantial** outer framework.

This can be colour coded to your door or if desired a contrasting colour to allow your door to stand out further.



FULLY INSULATED ENVIRONMENTALLY FRIENDLY

The minimum thickness of a Birkdale double-skinned sectional panel is **40mm**, giving **superb thermal and insulation qualities**.

With a fire rated foam core and superior build-quality, Birkdale sectional doors are very strong and secure, providing outstanding security characteristics.

For that extra level of insulation, consider our **full door seal system**, ensuring drafts and water ingress is something that you don't have to worry about.





engineered to last...

All our residential sectional doors come as standard with **twin roller systems**, ensuring smooth and quite operation when opening and closing your door. Each wheel is **bearing mounted** for longevity and connected to the hinge bracket with a **solid steel** shaft.

The steel used to fabricate our vertical and horizontal track systems is **20% thicker** than most of our competitors, ensuring no twisting motions can be applied upon installation.

Framework materials are **galvanised coated** steel giving years of trouble free life.

Cables are again a **twin style** for added safety and are manufactured with **zinc plated steel and polypropylene** central core, allowing our cable sets to constantly keep their shape and profile.

All the innovative features in our sectional door coupled together have created a door that has been engineered with longevity and performance as its core value.











SAFETY AS STANDARDANTI-TRAP FINGER GUARD

All our residential doors come with an anti-trap, built-in finger guard as standard.

The automation systems we supply are all equipped with **leading edge detection** so in the event of your door closing on an item or person the system will detect this and the door will retract.









complement your property...

The Birkdale Essential collection offers our discerning customers the quality assured with every one of our doors in a colour scheme deemed as cost competitive.

With the three most popular colours of pure white, anthracite grey and jet black, that are available in a full flat panel or the mid ribbed design. Birkdale offer this range in smooth, embossed woodgrain or flat woodgrain finish, all at the same price.

Complimented with our quietest operator and backed by our full warranty programme, this range of door will stand out for years to come and create a stunning kerb appeal.



Jet Black



Anthracite Grey



Pure White



Smooth



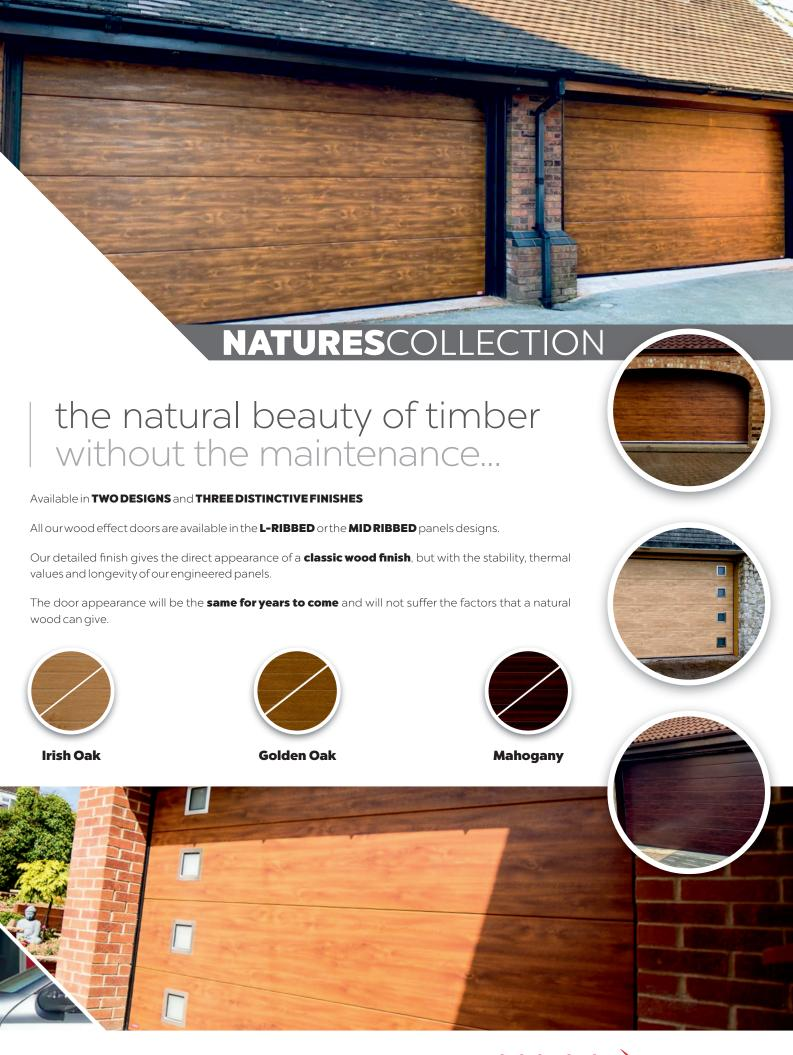
Embossed Wood Grain



Flat Wood Grain







whatever colour he can imagine...







bespoke manufacturing just for you...

Colours are the visual accents and reflect the overall design of the property, the addition of a Birkdale composite sectional door can only enhance and change the whole kerb appeal of your home.

Along with the standard range, Birkdale can offer **100's of choices** due to our computerised self-coating department.

Industry leading warranties on colour fading of up to 7 years.

Birkdale's sectional door ranges are a **made to measure** individual product. They are manufactured to exact sizes in both width and height.

Our insulated **40mm panels** perform one of the best **U value** results on the market, ensuring you gain the weather protection deserving of your new garage door.

Choices in texture, styles and finishes ensure we at Birkdale, have

With options on our **triple glazed windows**, endless **colour choices** and the peace of mind that we are a **UK manufacturing company**.











Birkdale understand that lifestyles are different for every person and as such some people have the requirement to have a **wicket** or entrance door installed within their sectional door.

The framework is of **Aluminium construction** and pleasantly blends in within your door construction.

Our wicket doors are deigned with safety in mind so that should this door be open then the operator cannot open the sectional door, ensuring protection and no damage is caused to any part of the door.


Wicket doors are supplied with handle and barrel lock as standard.



With today's modern lifestyles, garages are used for anything but a car, they have evolved and become storage spaces, workshops, home gyms or even a playroom for the kids.

Birkdale's range of wicket doors allow easy access that is very convenient, whilst ensuring the whole contents of the garage are not on view every time the main door is opened.

The versatile design means you can have to door in virtually any position, allowing you to choose the









modern & clean second to none...

The **Birkdale Panoramic** door is a true engineered door, made using the latest **CNC** procedures and assembled with care and attention to every detail. Only **fully approved materials** are used in our Panoramic doors so the customer has every confidence they have door built with care and attention and will give them longevity and **stunning looks** for years to come.



For the **ultra-modern look**, the Birkdale TL panoramic range offers endless variations.

When better lighting and transparency is required to compliment the kerb appeal of our **aluminium framed** then our PS style of sectional door is the perfect combination. The **maintenance-friendly aluminium frame** can be fitted with various types of filling and glazing and therefore offers all the freedom to create a personal design.

Various versions of the following types of filling and glazing are available, including Acrylate, Pro-Tec, Diamond Mesh, Twin Wall sheet, Perforated sheet and blank filling.

Privacy glazed option for external viewing but externally the contents of the garage are kept discreet.

Frameworks can be **powder coated** to customer requirements to give a stunning finish and look. All our panoramic sectional doors come **complete with our Birkdale electric operator** and are designed and engineered to exact measurements.







exciting alternative to the norm endless design options...

The **Deluxe line** twin has the appearance of a traditional wooden side hinged door but without the associated disadvantages. All our **DXL** side hinged doors are made from an **aluminium profile** that benefits the designs and usage we expect of our premium offerings.

With **unlimited colour choices and finishes**, choice of handles, locks and window variations we have every option available to aid in designing your side hinged door.

Our $\textbf{fully sealed 40mm in-fill} \ ensures \ optimum \ insulation \ to \ keep \ out \ the \ cold.$

The $17mm \, sill \,$ fits seamlessly and contributes to reducing the penetration of water and air.

The Deluxe line twin can be designed to make your life easier, you determine which side is the leading or whetheryou desire one door leaf to be wider than the other,

For **added security** our doors come as standard with **cylinder lock and handles** as an upgrade option we offer a multi point lock and thumb turn. of doors.





SINGLE ACCESS DOORS A MATCH MADE IN HEAVEN

The ideal solution for a garage with a side access is to have **Birkdale XL** single insulated door. Built using the same **aluminium profiles** as the **DXL** and infilled with **40mm insulated** panels.

Handle choices and locks are from the same choices as the **DXL** so you can be assured of a quality and secured product.









We can offer a variety of glazing styles, with frames available in multiple shapes and sizes including square, rectangular and circular.

We give you complete freedom in arranging them, your door can be glazed from top to bottom, left to right or angled across.

Mixing them together can help you achieve interesting and stylish designs, making a real **architectural statement**

Glazing options are available with a clear or obscure polycarbonate in-fill fitted with either a **stainless** brushed metal surround or a woodgrain embossed ABS frame, **(colour matched to the door)**. Optional **custom designed artwork also**

Two types of cassettes are available. Both stylish and high quality to match virtually any architectural style.







AUTOMATIONPRODRIVE

ultimate upgrade option packed full of features...



The most silent operator available on the market today due to its development of the drive and motor system.

Easy **one touch operation** of the handset to open or close with ultimate ease.

Built in impact detection that will stop and reverse your door within a second and the added functionality of variable settings for the sensitivity of this function.

Auto close facility so ne need to worry whether you have shut your

LED courtesy lights as standard.

Smart phone operation module as standard with easy setup, no need to purchase extra add on for this facility.

Standard presentation is with two remote controls.

Wall mounted switch with a **50 metre range** so can be located anywhere in the house to operate the door as an option.

Available in **three motor sizes** 600nm, 800nm and 1000nm to cover even the largest of doors.



PRO + CONTROL STANDARD FEATURES

- Separate control unit housing can be **fitted to the wall or ceiling**
 - Use any existing power socket in the garage for the power supply, additional electrical work is not required
 - When installing on the wall, the interior push-button is a convenient distance from the exit door
 - **Supplied as standard** 3 piece track with carriage, control unit, all fixings (bracket, attachment to header and ceiling mount), push arm and door bracket, pre-programmed Pearl 4-command transmitter.





Birkdale's **ultimate contemporary** entrance door combines the **finest qualities** of a composite door with the **premium finish** of an aluminium entrance door, it's fast becoming the architect's product of choice.

This **revolutionary new door design** turns the traditional look of a composite door on its head and offers an unrivalled **ultra-modern finish**. Comparable to an aluminium door in **everything but price**, it exudes luxurious style and delivers a premium architectural finish.



- Unique texture
- Bespoke grooving
- Contemporary designer glass

- Anodised aluminium glass surround
- Modern handles and hardware









as individual as you are...

Our entire range can be powder-coated with any RAL colour in our state-of-the-art manufacturing plant.

- Superior Thermal & Acoustic Performance All our doors are engineered with security in mind. Each and every door has the best security hardware and is PAS24 compliant. For extra peace of mind, choose from a range of security upgrades including the high-security Ultion lock, and the ground-breaking Lock Lock security handle.
- Aluminium Glass Surround Complete the contemporary look with sleek aluminium edging for your glazed sections. Available exclusively with Birkdale, the anodised aluminium edging beautifully frames your choice of designer glass designs.
- **Strong, Safe & Secure** Birkdale improves the efficiency of your home with advanced protection from outside noise and the ultimate thermal technology to retain heat in your home and keep the cold out.
- **Designer Glazing** Carefully crafted specialist glass designs have been exclusively created for the Birkdale door range.
- Contemporary Hardware An exclusive range of stainless steel hardware gives your door a sleek, luxury finish. All our stainless-steel hardware has a comprehensive anti-corrosion guarantee, so you know your hardware will last the test of time

MAKE IT PERSONAL CHOOSE YOUR HARDWARE


















birkdale \\ Driven by Quality Dedicated to You





see the complete range scan the code...

Garage Doors | Entrance Doors | Industrial Doors | Awnings & Pergolas | Maintenance Free Fence Panels | Screens | Home Automation

Birkdale Manufacturing Group Ltd | 1 Dunlop Way | Queensway Industrial Estate | Scunthorpe | North Lincolnshire | DN16 3RN